

MODEL #:	
UPC #::	

LED Security Light



Model	Watts	Lumens	Volts	Color Temp.	Color
ORMS2L2404K	24	2,042	120	4000K	Bronze
ORMS2L2404KWT	24	2,042	120	4000K	White

Specifications

Electrical Specifications

Input Wattage: 21WEfficacy: 97 LpWAC Input: 120 V

120VAC 50/60Hz

• Driver: Constant current, Class 2,

Passive infrared sensor at 240°

Lighting Specifications

• Total Lumens: 2,042

Color Temperature: 4000KColor Rendering Index: 80

Housing Specifications

Die-cast aluminum housing

UV stabilized power coated finish

· Color: Bronze and White

· Lifespan: 50,000 hours

Listings

UL/cUL standards for wet locations

Warranty

5-Year limited warranty

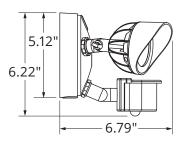


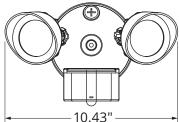
MODEL #:	
UPC #::	

LED Security Light

Dimensions

Product Dimensions



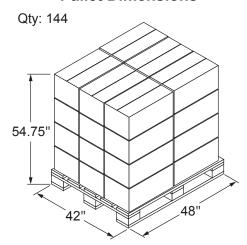


Carton Dimensions

Weight: 2.86 lbs.



Pallet Dimensions



Installation

- Remove all parts from packaging along with hardware bag.
- Install mounting strap to junction box.
- Connect leads from back of fixture to the power supply leads: Green to green (ground), black to black (hot), white to white (neutral).
- Mount fixture onto electrical box using the screw [A] provided.
 Be sure gasket [B] is placed securely between mounting plate
 [C] and electrical box Care must be taken to avoid pinching
 wires.
- Tighten the fixture down securely. Point the LED heads and motion sensor to the desired direction, then tighten the lock nut [D]. (To prevent twisting of wires, do not rotate the fixture past the limits specified on the fixture.)
- Apply silicone caulk around all sides of the mounting plate where it meets the mounting surface.

